# easyE4 The fastest path to success





# easyE4 control relay

# More time for the really important things

Whether it's about temperature control in the food industry, simple control tasks in the machine building sector or lighting control in buildings—the easyE4 from the Moeller<sup>TM</sup> series, Eaton's next generation of control relays, makes implementing control tasks even easier, more convenient and faster. Experience the many advantages of this new technology, which allows you to free up valuable time for what's really important.



Offering maximum flexibility, with up to 11 local expansion modules per base device.



The 188 available inputs/outputs in one easyE4 system provide coverage for a broad range of applications.



The virtually unlimited combination options of base devices and expansion modules make the handling of the easyE4 devices extremely easy.



Mixed connection of AC/DC/UC modules allows flexibility in the application.



The Ethernet connection enables a wide range of enhanced communication options.








Four programming languages are available: easySoft speaks your language!





**Interrupt features** enable fast event recognition and rapid response times.






The devices are suitable for global use and come with all the necessary approvals.



DCF77 synchronization as well as Ethernet services enable highly precise date and time indication.



14 15 16 17 18

, 17, 18 0....10V)

# From planning to maintenance

# Consistently simple

The easyE4 supports you every step of the way—starting with the planning phase, thanks to the optimized size of the assortment. Enjoy greater flexibility, more transparency and time savings that will allow you to devote yourself to other tasks.



#### Multifunctionality ensures simplified planning

The easy relay takes on various command and control tasks in a single device:

- Logic functions
- Timing relay and counter functions
- Time switch functions
- Arithmetic functions
- PID controller
- Operating and display functions

This simplifies the planning process:

- Up to 11 expansions can be connected
- The AC, DC and UC expansions can be used together in any combination (12/24 V DC, 24 V AC, 100-240 V AC)

# Programming options that are suited to your needs

The easyE4 offers flexible programming options, either directly on the device, or via the easySoft software:

- Circuit diagrams can be created directly on the base device, using the input keypad and text display
- Programming the devices is highly user-friendly, thanks to the four available programming languages
- The display texts, background colors and start graphics can be individually designed, for example, by adding your company's own graphics





#### **Everything at a glance during maintenance**

The various available display options allow you to gain a quick and comprehensive overview of your projects:

- A base-device display that's easy to use
- Remote visualization and access are also possible, for example via a smartphone or tablet
- Easy data logging of operating states and evaluation of events



#### Installation and commissioning made easy

The number of inputs/outputs can be easily extended with the addition of expansion modules:

- The expansion modules are connected via a unique plug connector
- It is easy to install programming on brand-new devices via the SD card. This considerably simplifies, for example, the commissioning of series production

### Quick and easy implementation during operation

The full advantages of this powerful control relay reveal themselves during operation:

- Rapid response times of less than 2 milliseconds
- DCF77 synchronization for high accuracy in time-dependent applications
- Rapid detection of the operating states of both the base devices and the expansion modules thanks to the integrated display
- The application-specific parameters can be manually adjusted directly on the device



# easySoft 7

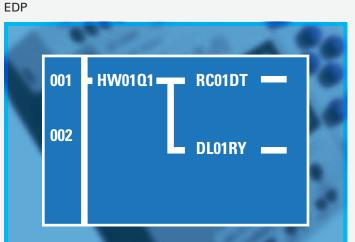
# Simple, intuitive and convenient



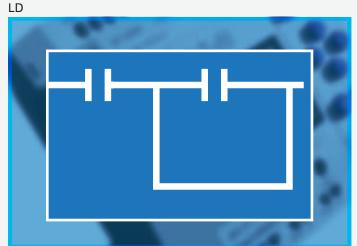
With the user-friendly easySoft software, programming the devices is quick and easy. Circuit diagrams can be easily created and adapted via a PC or directly on the device. The easy-to-navigate selection menus, as well as the simulation, online communications and documentation options, make easySoft the ideal companion for the easyE4 devices. Four different programming languages are available (ST, FBD, LD, EDP)—in other words, the right programming environment for all of your needs.

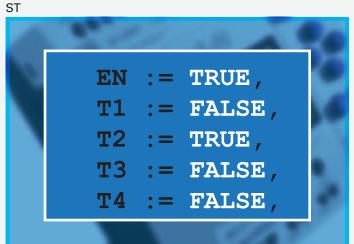
**FBD** 

- Ladder diagram (LD) for transferring existing easySoft programs
- easy programming (EDP) enables the creation and adaptation of programs on the devices
- Function block diagram (FBD) provides a quick overview of the various features
- Structured text (ST) for professionals, to facilitate efficient programming











- The multi-level password protection protects your application and process know-how against unauthorized access.
- Unique IDs for each easyE4 and program ensure that the correct programs are uploaded to the intended hardware (pairing).







Video Tutorials



- The integrated oscilloscope feature can be used both in simulation mode and during operation
- **Direct analysis of switching operations,** based on the curve characteristics
- Pre-set analytics allow quick commissioning

#### The system is backward compatible

- With easySoft 7, existing programs that were created for the easy series 500/700/800 can simply be transferred
- Automatic conversion of visualizations from the previous easy series to the new easyE4



# Visualization for every need

# Simply versatile

The easyE4 also offers a variety of visualization options to optimally adapt the solution to your individual needs and requirements. Texts and data can be easily displayed or changed using the easyE4 base device display. Thanks to the integrated web server, the data can also be accessed via all Internet-enabled devices, such as smartphones or tablets. In addition, visualization through HMIs is also possible. The access to the data can be individually defined.

# easyE4 display

Use the display of the base device for convenient visualization on site.



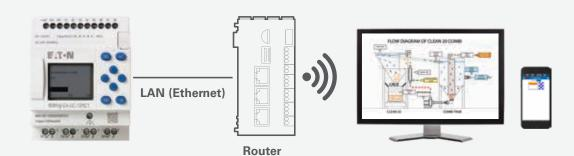
#### Visualization via Ethernet

Any HMI, like an XV100, can be connected to the easyE4, for example via Modbus TCP.



#### Wireless visualization

Any standard browser can access the easyE4 web server via a WLAN router, a repeater or dLan.



- An individual user list ensures secure remote access to the web browser
- Efficient service and maintenance, thanks to the reliable online services in easySoft
- The web server is password protected
- Automatic email notifications will promptly inform you of any deviations to ensure maximum availability of your application

# Application check - Visualization

In combination with the XV-102...-1E4 touch display, easyE4 users benefit from a powerful and cost-effective visualization solution inside or outside the control cabinet.





#### ✓ Intuitive operation



- Convenient operation of the device
- Simple implementation of the visualization based on the Galileo software

#### √ Resistive touch



- Smooth operation even when wearing gloves
- Fully laminated protective foil

# ✓ Convenient illustration



- Clear visualization of the application
- Attractive surface due to picture language

## √ Robust design



- Protection class IP65 for use in harsh environments
- Flat front surface for easy cleaning

# easyE4 solutions Ready for the future

# The optimal design of your system architecture

# LEVEL 1: Eaton 'easy' stand-alone solution

The easyE4 allows for a wide range of clever applications of varying complexity. The control of simple tasks is performed by the base device via the integrated inputs/outputs. The system can be tailored to the task at hand by means of the existing expansions. To this end, various expansion modules are available, which can be connected via a simple plug connector.

# LEVEL 2 Eaton 'easy' system solution

For more complex tasks, additional devices can be connected to the base device and the expansions via

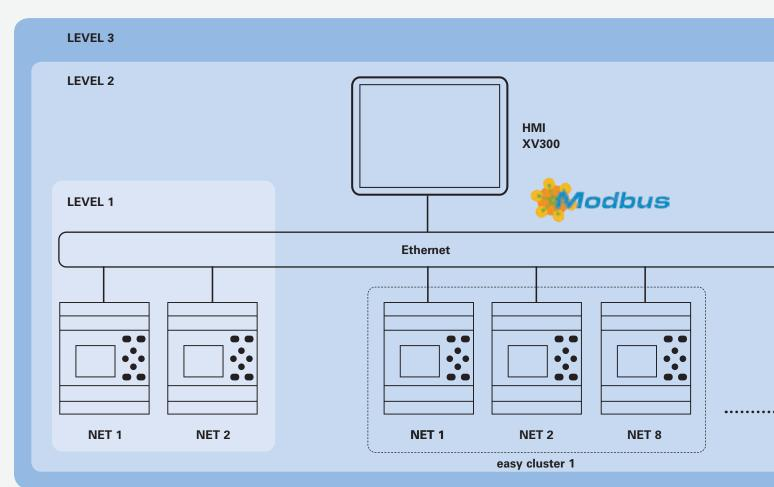


I need to implement cutting-edge system solutions."

the network. Via the Ethernet and NET interfaces, up to eight easyE4 devices can communicate with each other within the same network cluster.

For larger networks, the easyE4 series offers the possibility of operating up to ten clusters—each with eight individual easyE4 devices—in parallel.

With the Modbus TCP protocol, it is even possible to use Eaton's XC300 as the central master-level control system for the easyE4 devices. And by connecting an Eaton HMI (e.g. the XV300), even the most demanding visualizations can be realized.



# Smart control relay as an alternative to PLC control

In our whitepaper you will find more information about the question whether the latest generation of smart control relays can be a future-proof and cost-effective alternative to PLC controls for machines of low to medium complexity.

# Successful entry to IIOT

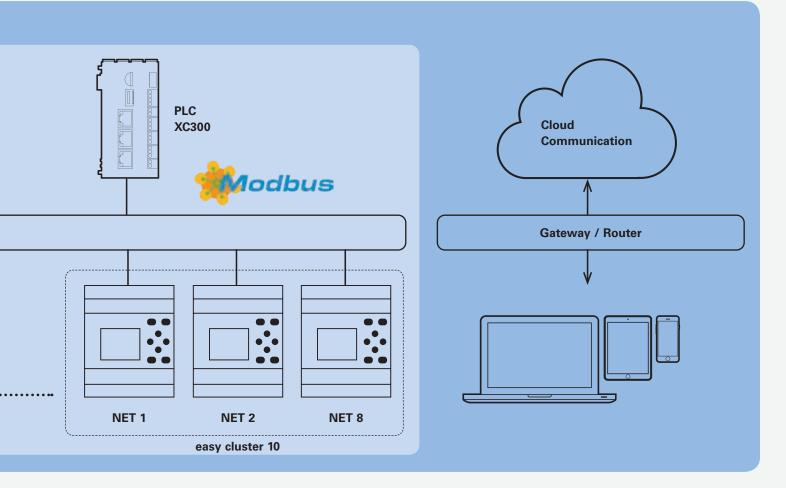
# LEVEL 3 Eaton 'easy' system solution with connection to the cloud

Industry 4.0 is already a reality in many companies. In addition to enhancements in data availability, it also facilitates process optimization along the entire value chain. Implementation requires intelligent, networked system components—also known as the Industrial Internet of Things (IIoT).

easyE4 enables integration into IIoT architectures via the built-in Ethernet interface. You can therefore transfer your data to the cloud via a router and then access it whenever you need it, from anywhere in the world.







# Implementing system architectures with Eaton's easyE4

The easyE4 control relays can be used within many different projects meeting your requirements for a flexible, modular system. If used in conjunction with the other components from the Eaton portfolio, such as our pilot devices or motor starters, the devices allow you to implement integrated system architectures that can be easily expanded.

Our example shows three different areas of application: Operation and visualization, motor start and controls, and sensor technology. The easyE4 control relay serves as an important interface between the individual components of the system architecture.

Since the in-/outputs in the easyE4 system can be easily extended, it is possible to integrate a wide variety of devices, such as those from our RMQ-Titan range. In addition, you can also connect motor starters, variable speed starters or sensors to the easyE4. The devices within each easyE4 network (cluster) communicate via NET. The XV100, which can be easily connected via Modbus TCP, is used for visualization.

A Modbus gateway is used to integrate additional modules, such as those from our SmartWire-DT range. Modbus TCP is also used to transmit the system-level data, which can then be visualized on a master-level control system using Codesys. With the easyE4, the operating status of the entire application can also be conveniently displayed on any mobile device.



#### Flexible visualization options

In addition to HMI visualization via Modbus TCP, the easyE4's integrated web server also makes it possible to display the application content on tablets and smartphones. The web server is accessed by means of a wireless router. A number of built-in functions ensure secure access to the server.



















# **Tailor-made programming options**

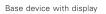
From easy device programming (EDP) to the ladder diagram (LD), the function block diagram (FBD), and structured text (ST) for more advanced users — easySoft gives users the option to select their preferred programming language. This not only provides flexibility but also saves time.

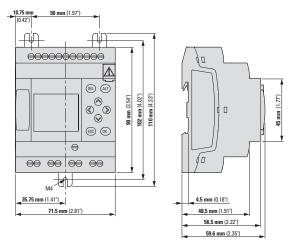


# **Technical data**

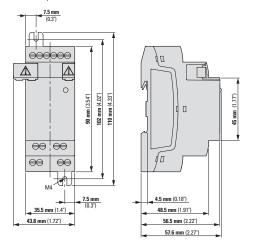
Тур	EASY-E4-UC-12RC1	EASY-E4-UC-12RCX1	EASY-E4-UC-8RE1	EASY-E4-UC-16RE1	EASY-E4-DC-6AE1	EASY-E4-DC-12TC1	EASY-E4-DC-12TCX1	EASY-E4-DC-8TE1	EASY-E4-DC-16TE1	
Article no.	197211	197212	197217	197218	197223	197213	197214	197219	197220	
Type of device	Base device	Base device	Expansion device	Expansion device	Expansion device	Base device	Base device	Expansion device	Expansion device	
				-	-			-	_	
Inputs										
digital	8	8	4	8	-	8	8	4	8	
can be used as analog inputs	4	4	=	-	6	4	4	-	=	
Outputs										
Transistor	-	-	-	-	-	4	4	4	8	
Relay	4	4	4	8	=	=	-	=	=	
can be used as analog outputs	-	=	=	-	2	=	-		=	
Display	with display	without display	without display	without display	without display	with display	without display	without display	without display	
Rated operational voltage		12/24 V DO	C, 24 V AC		24 V DC					
Operating ambient temperature (°C)		-25 -	+55		-25 - +55					
Dimensions (L x H x D)	71.5 x	71.5 x 90 x 58 35.5 x		71.5 x 90 x 58	35.5 x 90 x 58	71.5 x 90 x 58		35.5 x 90 x 58	71.5 x 90 x 58	
Weight (kg)	0	0.2		0.2	0.2 0.2		0.2		0.2	
Degree of protection	IP20									
Standards	EN 61000-6-2, EN 61000-6-3, IEC 60068-2-6, IEC 60068-2-27, IEC 60068-2-30, IEC 61131-2, EN 61010, EN 50178, cULus acc. to UL 61010, CSA C22.2 No.61010									

# **Dimensions**

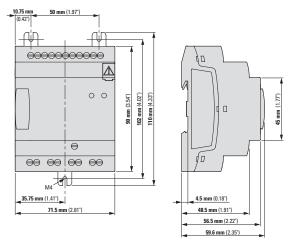




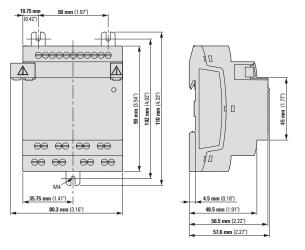
Slim expansion device



#### Base device without display



Large expansion device



# **Ordering data**

# easyE4 base devices

Inscription	Input		Output		Features			Power supply	Typ Article no.	
inscription	digital	digital analog	Transistor	Relay (8 A)	Display + Keypad	Realtime clock	Ethernet		Screw terminal	Push-in clamp
Base device 12/24 V DC,24 V AC, Display, Keypad	4	4	-	4	•	•	•	12/ 24 V DC	EASY-E4-UC-12RC1	EASY-E4-UC-12RC1P 197504
								24 V AC	197211	
Base device 12/24 V DC,24 V AC	4	4	-	4	-	•	•	12/ 24 V DC	EASY-E4-UC-12RCX1 EASY-E4-UC-197212 197505	EASY-E4-UC-12RCX1P
								24 V AC		
Base device 24 V DC, Display, Keypad,	4	4	4	-	•	•	•	24 V DC	EASY-E4-DC-12TC1 197213	EASY-E4-DC-12TC1P 197506
Base device 24 V DC	4	4	4	-	-	•	•	24 V DC	EASY-E4-DC-12TCX1 197214	EASY-E4-DC-12TCX1P 197507
Base device 100 - 240 V AC/DC Display, Keypad	8	-	-	4	•	•	•	100- 240 V AC/DC	EASY-E4-AC-12RC1 197215	EASY-E4-AC-12RC1P 197508
Base device 100-240 V AC/DC	8	-	-	4	-	•	•	100- 240 V AC/DC	EASY-E4-AC-12RCX1 197216	EASY-E4-AC-12RCX1P 197509

# **Expansion devices**

		Input		Output			Typ Article no.	
Inscription	digital	analog	Relay (5 A)	Transistor	analog	Power supply	Screw terminal	Push-in clamp
Digital Input/ Output 12/24 V DC, 24 V AC	4	-	4	-	=	12/ 24 V DC	EASY-E4-UC-8RE1 197217	EASY-E4-UC-8RE1P 197510
						24 V AC		
Digital Input/ Output 12/24 V DC, 24 V AC	8	-	8	-	-	12/ 24 V DC	EASY-E4-UC-16RE1 197218	EASY-E4-UC-16RE1P 197511
						24 V AC		
Transistor Input/ Output, 0.5 A	4	-	-	4	-	24 V DC	EASY-E4-DC-8TE1 197219	EASY-E4-DC-8TE1P 197512
Transistor Input/ Output, 0.5 A	8	-	-	8	-	24 V DC	EASY-E4-DC-16TE1 197220	EASY-E4-DC-16TE1P 197513
Digital Input/ Output 100/110/230/ 240 V AC	4	-	4	-	-	100-240 V AC/DC	EASY-E4-AC-8RE1 197221	EASY-E4-AC-8RE1P 197514
Digital Input/ Output 100/110/230/ 240 V AC	8	-	8	-	-	100-240 V AC/DC	EASY-E4-AC-16RE1 197222	EASY-E4-AC-16RE1P 197515
Analog Input/ Output; 0 - 10 V / 0/4 - 20mA, 12 bit, each channel configurable	-	4	-	-	2	24 V DC	EASY-E4-DC-6AE1 197223	EASY-E4-DC-6AE1P 197516
Temperature Input, 2 and 3 Wire, Pt100/1000/Ni1000, 12 bit, * [°C] or [°F], scalling, 12 bit, in 0,1 °, in 1°, 0 - 4095, 0 - 65535	-	4	-	-	-	24 V DC	EASY-E4-DC-4PE1 197224	EASY-E4-DC-4PE1P 197517

<sup>\*</sup> Measurement range selectable PT100, PT1000 -100°C...+200°C / -148°F...392°F, -100°C...+400°C / -148°F...752°F, -100°C...+800°C / -148°F...1472°F; Ni1000 -50°C...+100°C / -58°F...212°F, -50°C...+250°C / -58°F...482°F

# Visualization

Inscription	Typ Article no.			
Touch display for easyE4 control relay 3.5", resistive touch, Modbus-TCP interface	XV-102-A0-35TQRB-1E4 198513			
Touch display for easyE4 control relay 5.7", resistive touch, Modbus-TCP interface	XV-102-A3-57TVRB-1E4 199734			

# Software

Inscription	Typ Article no.
Programming software easySoft easyE range	EASYSOFT-SWLIC 197226

# Accessories (optional)

Inscription	Typ Article no.
Micro SD memory card, 2GB, with adapter	MEMORY-SDU-A1 191087
Switching power supply, 100-240VAC/24VDC/12VDC, 0.35A/0.02A, single-phase, regulated	EASY200-POW 229424
Switching power supply, 100-240VAC/24VDC,1.25A, 1-phase, regulated	EASY400-POW 212319
Spare parts package easyConnect 3 x connector, 3 x caps	EASY-E4-CONNECT1 197225

# Order your starter set now!

# easyE4 Starter sets

#### EASY-BOX-E4-UC1

- easyE4 base device EASY-E4-UC-12RC1, 24 V AC, 12/24 V DC,
  - 8 digital inputs, 4 outputs (Relay 8 A)
- License code for easySoft V7
- \_\_\_\_\_
- Flyer easyE4

Order no.: 197227

Patch cable RJ45

#### **EASY-BOX-E4-DC1**

- easyE4 base device EASYE4-DC-12TC1, 24 V DC, 8 digital inputs, 4 outputs (Transistor 0.5 A)
- License code for easySoft V7
- Patch cable RJ45
- Flyer easyE4

Order no.: 197228

#### **EASY-BOX-E4-AC1**

- easyE4 base device EASY-E4-AC-12RC1, 100-240 V AC/ DC, 8 digital inputs, 4 outputs (Relay 8 A)
- License code for easySoft V7
- Patch cable RJ45
- Flyer easyE4

Order no.: 197229



"Application solutions simply planned and visualized."

# easyE4 starter sets with visualization device

#### XV100-BOX-E4-UC1

- easyE4 base device EASYE4-UC-12RC1, 24 V AC, 12/24 V DC, 8 digital inputs, 4 outputs (Relay 8 A)
- XV-102-A0-35TQRB-1E4 touch display, 3.5"
- License code for easySoft V7
- Ethernet-switch, 5-Port
- Patch cable RJ45
- Flyer easyE4 and XV-102

Order no.: 198515

#### XV100-BOX-E4-DC1

- easyE4 base device EASY-E4-DC-12TC1, 24 V DC, 8 digital inputs, 4 outputs (Transistor 0.5 A)
- XV-102-A0-35TQRB-1E4 touch display, 3.5"
- License code for easySoft V7
- Ethernet-switch, 5-Port
- Patch cable RJ45
- Flyer easyE4 and XV-102

Order no.: 198514

Changes to the products, to the information contained in this document, and to prices are reserved; so are errors and omissions. Only order confirmations and technical documentation by Eaton is binding. Photos and pictures also do not warrant a specific layout or functionality. Their use in whatever form is subject to prior approval by Eaton. The same applies to Trademarks (especially Eaton, Moeller, Cutler-Hammer, Cooper, Bussmann). The Terms and Conditions of Eaton apply, as referenced on Eaton internet pages and Eaton order confirmations

Eaton Corporation Eaton is a registered trademark

All other trademarks are property of their respective owners.



**Eaton Industries GmbH** Hein-Moeller-Str. 7–11 D-53115 Bonn/Germany